

Developing a V25B Custom Metafile: Importing Updates to a Custom V25A Metafile

Matt Mayfield, MS, CTR
NPCR EDITS Coordinator

cancerinformatics@cdc.gov

Informatics, Data Science, and Applications Team (IDSAT) Cancer Surveillance Branch Division of Cancer Prevention and Control NCRA



Focus of this Presentation

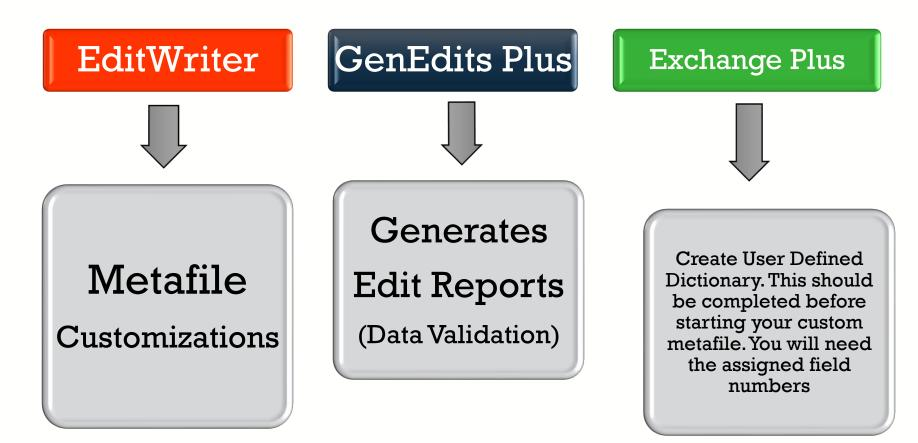
UPDATED
STANDARD
METAFILE
OBJECTS

- NPCR's **EditWriter 6** software
- Associated with a minor update or new metafile iteration release
- Agencies will import V25B standard metafile updates (Import metafile) into an already customized State specific V25A metafile. (Target metafile)
- Know your customizations and how V25B changes may impact.
- Import order is important.
- Some agencies may require a different approach to updating custom objects. Support is available at: cdc.gov.

PRIOR TO BEGINNING THIS PROCESS

- ☐ Review the NAACCR V25B changes spreadsheet
 - □ Standards for Cancer Registries, Standard Data Edits, Volume IV NAACCR
- ☐ Carefully review your custom edits and edit sets
 - ☐ Many edits have changed (see Elaine's presentation)
 - Intentionally introduce edit updates or dependency updates from V25B.
 - □All changes will need to be reflected in your custom edits/edit sets
 - Always review the Required Status Table
 - □ Update your Metafile Version and comments. These populate in validation reports.

NPCR-EDITS Software



NPCR-EDITS | NPCR | CDC

New Metafile Iteration Release



1. I have a customized V25A metafile (standard edit with name change or I wrote my own edit).

2. My customizations also use standard fields or other edits.

3. Import V25B updates backwards into your existing V25A metafile.

EditWriter 6: Import Metafile Definitions

- Target Metafile
 - Metafile that will receive imported objects (Custom V25A)
 - This metafile will receive updated objects from the standard V25B metafile.

- Import Metafile
 - Metafile from which updated objects will be selected for import (NAACCR V25B)
 - This metafile has the updated versions of standard objects/dependencies.

Import With Dependencies

- Import NAACCR V25B metafile objects *with Dependencies* when prompted!
 - You want to have the most updated versions of all standard metafile dependencies in your custom metafile (fields, messages, tables, edits).
 - Typically, the *minor update* process requires importing *with* dependencies.

Download the V24A metafile

V25B Clearinghouse NAACCR Edits Metafile V25B Version v25B Edits Metafile – 5/8/25 Edit Detail Report – Coming Soon Changes Spreadsheet v25A to v25B-5/7/25 V25 Edit Sets – Coming Soon Instructions for Updating a v25A Metafile to v25B – Coming Soon

Download the V25B NAACCR metafile to any location on your computer. This is your IMPORT metafile.

Download NPCR's EditWriter 6

Download and installation

EditWriter

Download EditWriter Version 6.0.61.0: <u>EW6_Install.zip</u> ☐ (compressed file, 8MB), release date September 12, 2024.

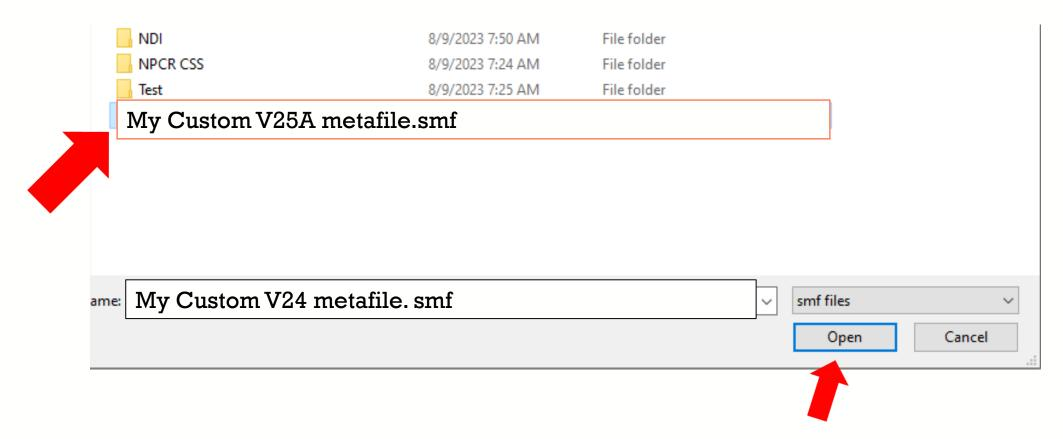
The download includes:

- Release notes and programmer documentation.
- A context-sensitive user help file.
- CStage0205.dll (for running Collaborative Stage edits).
- Configuration files for generating reports.

Download or verify you are using the latest version of EditWriter: NPCR-EDITS | NPCR | CDC

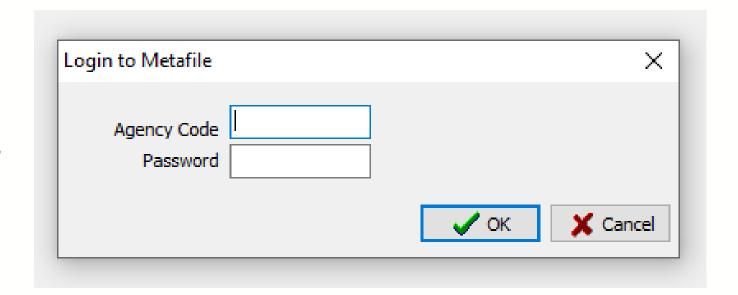
Open Your V25A Custom Metafile First Using EditWriter

• Select OPEN and browse to the location on your computer where you saved your custom V25A metafile. Now select OPEN in the file window (lower right).



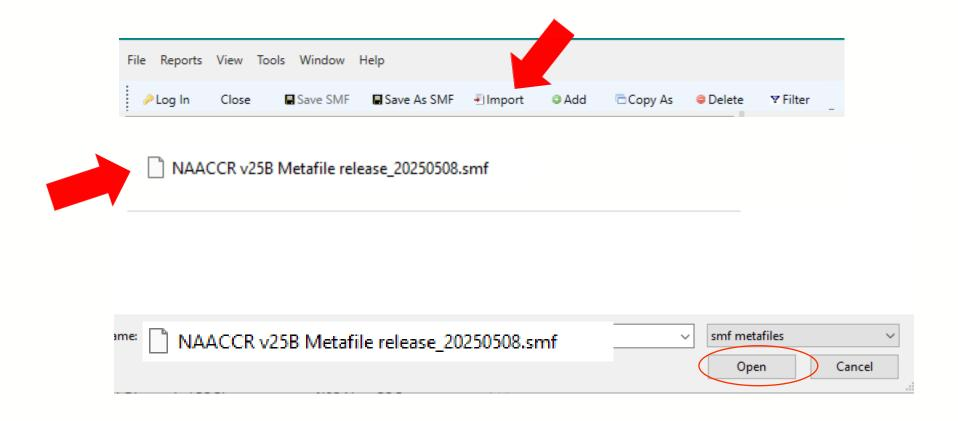
Login Prompt will appear

- Login to access and modify your existing custom metafile.
- EW6 requires 4-10 characters for a password. Should you need to, it is easier to update your password before beginning the import process.
- If 4 or more characters, use your existing agency and password.
- We will import/open the V25B
 NAACCR metafile in the next step.
- All users need an agency code and 4-10 char password to modify a metafile.



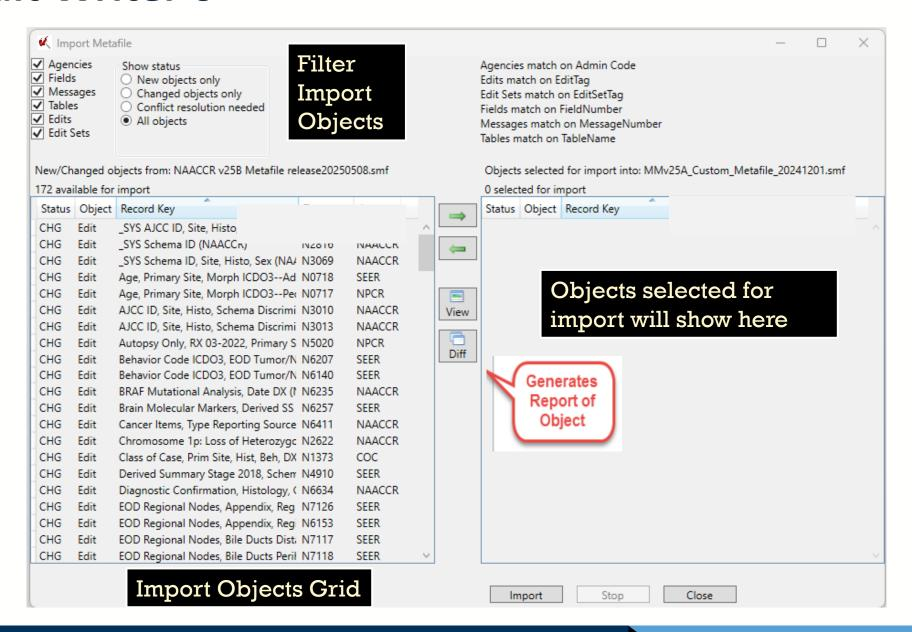
Instructions are found in the EditWriter help menu. Remember your credentials. NPCR does not have access to your application.

Import Metafile: Open the NAACCR V25B Metafile



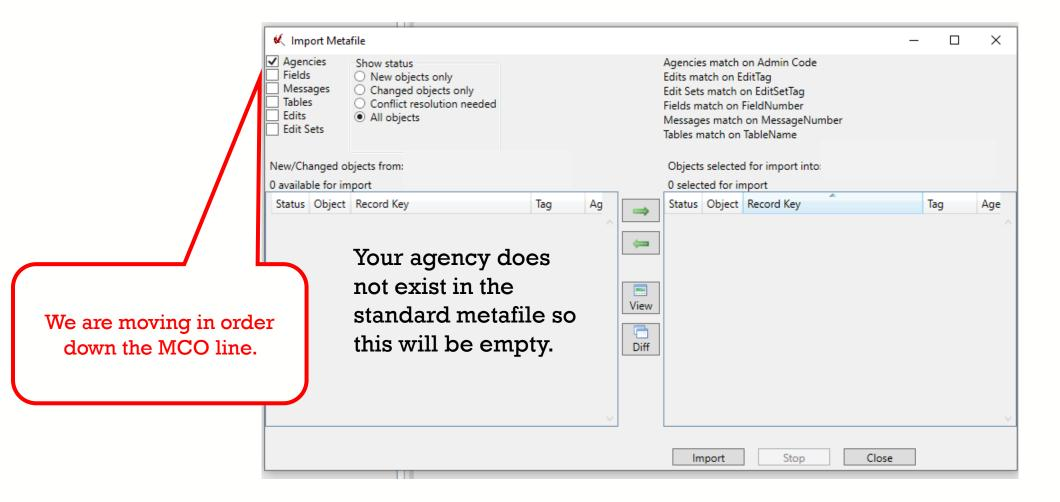
Select IMPORT from the EditWriter tool bar and browse to where you saved the V25B NAACCR metafile. Highlight the metafile and select OPEN in the file browser.

Edit Writer 6

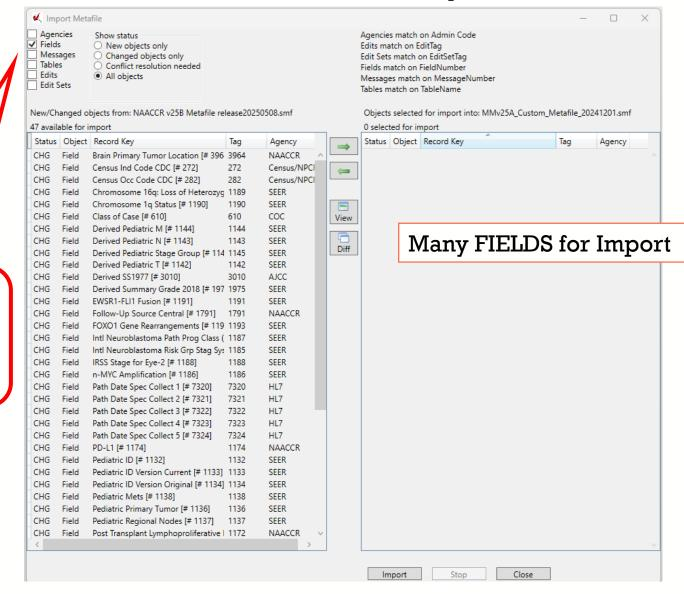


Importing V25B MCO Updates: PPT instructions

No Agency to IMPORT for a Minor Update



Fields to IMPORT for this Minor Update

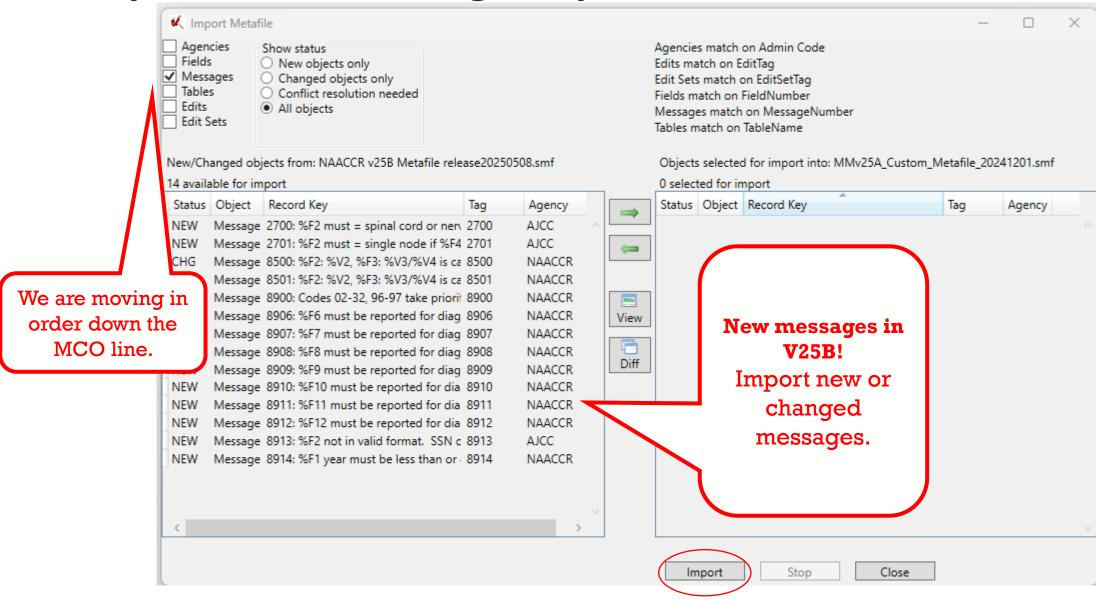


RELIABLE | TRUSTED | SCIENTIFIC | DCPC

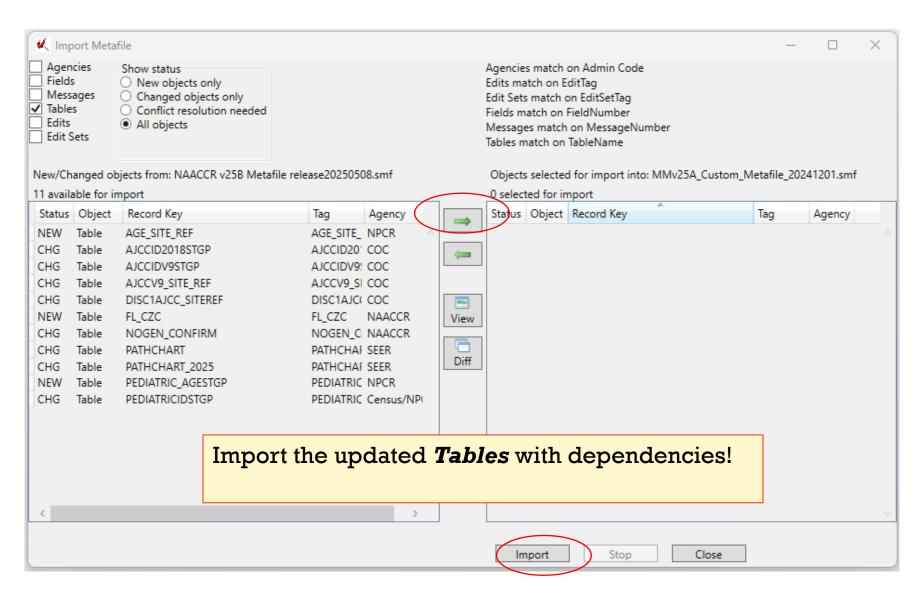
We are moving in order

down the MCO line.

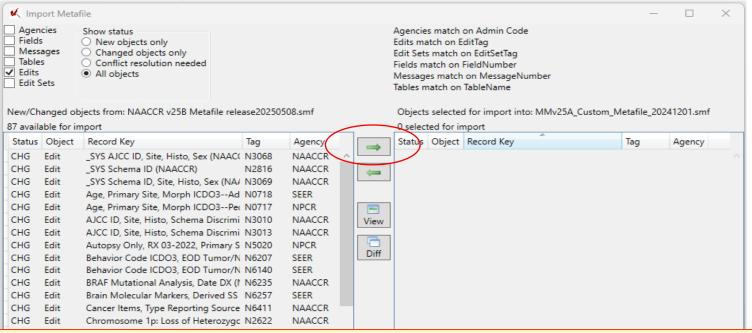
Import V25B Messages Updates



Import V25B Tables



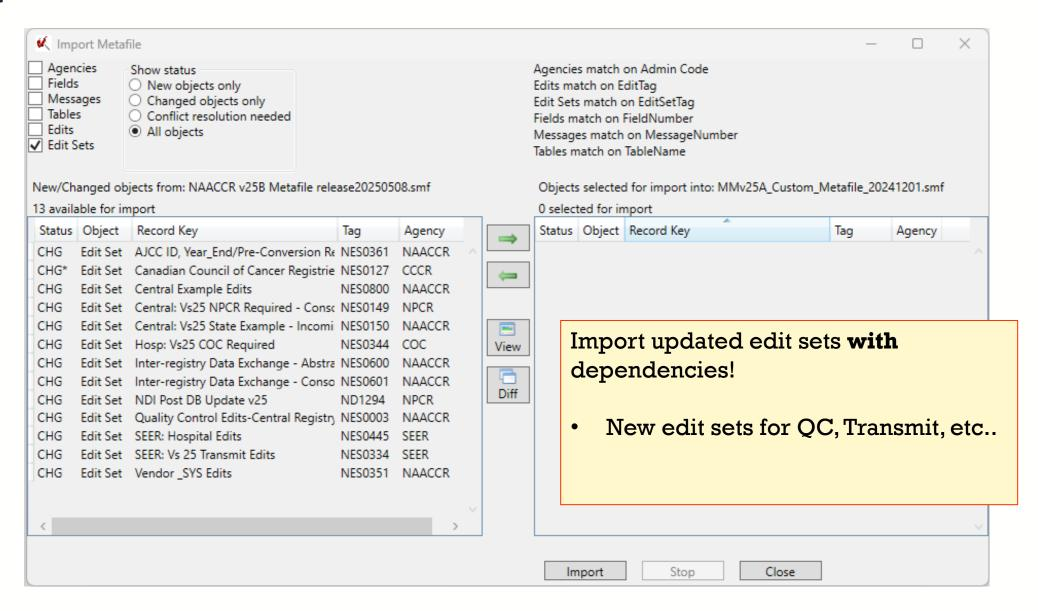
Import V25B Edit Updates



Import updated standard edits with dependencies!

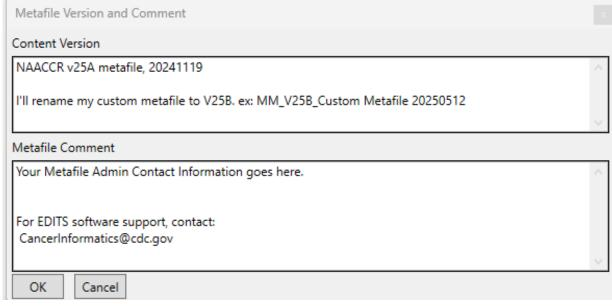
- 87 edit-related changes as we advance.
- Watch out for how these changes may impact your previous customizations. If your customized edit is built from one of these, you may need to recreate the custom edit.
- Email: cancerinformatics@cdc.gov for help.

Import V25B Edit Sets



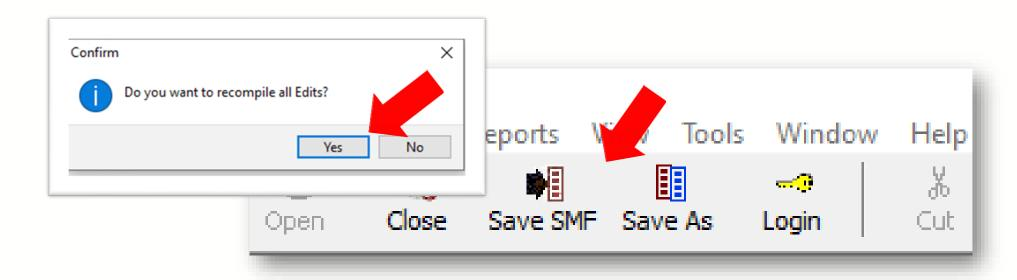
V25B METAFILE VERSION DOCUMENTATION

- Documentation is one of the last metafile tasks before implementation in central registry software or distribution to reporting facilities
- Within the Edit Writer Tools menu, there is a feature for Metafile Version and Comment
- Facilitates communication among reporting facilities, the central registry, vendors, and edits staff who respond to queries and concerns about edits



NOTE: This field will show in your GenEdits validation reports!

RECOMPILE EDITS AND SAVE YOUR METAFILE (SMF)



After recompiling and saving your V25B custom metafile with a unique name, your V25B metafile is ready for distribution!

Resources

- □ Edits Software Downloads:
 - https://www.cdc.gov/cancer/npcr/tools/edits/edits50.htm
- Knowledge Base:
 - https://app.onedesk.com/app-od/o-regplus/knowledge-base-2?customerAccess=
- Metafile and Data Dictionaries:
 - https://www.naaccr.org/standard-data-edits/
- **□** Review the EditWriter Help documentation
 - Now available through the Knowledge Base
 - https://app.onedesk.com/app-od/o-regplus/knowledge-base-2?customerAccess=

Thank you!

Go to the official federal source of cancer prevention information: www.cdc.gov/cancer





Division of Cancer Prevention and Control

Reliable. Trusted. Scientific.